



Stayton PD Strategic Dashboard

For June 2024

2022 Population Estimate 8400

(Adopted Budget FY 2023-24)

Small numbers cause large percentage increases and decreases.

Crime Snapshot						
Selected Group A Offenses	June 23	June 24	% Chg	2023 YTD	2024 YTD	% Chg
Person Crime	4	5	● 25.00%	35	38	● 8.57%
Assault	1	5	● 400.00%	29	34	● 17.24%
Sex Offenses	3	0	● -100.00%	6	4	● -33.33%
Property Crime	14	25	● 78.57%	145	173	● 19.31%
Burglary	1	3	● 200.00%	11	12	● 9.09%
Fraud	0	7	#DIV/0!	15	26	● 73.33%
Theft from MV	1	3	● 200.00%	22	30	● 36.36%
UUMV	1	0	● -100.00%	9	7	● -22.22%
Theft	9	9	● 0.00%	50	61	● 22.00%
Vandalism	2	3	● 50.00%	38	37	● -2.63%
Selected Group B Offenses	June 23	June 24	% Chg	2023 YTD	2024 YTD	% Chg
Societal Crimes	10	11	● 10.00%	101	81	● -19.80%
DUII	3	4	● 33.33%	25	21	● -16.00%
Trespass	4	3	● -25.00%	11	12	● 9.09%
Disorderly Conduct	2	4	● 100.00%	17	13	● -23.53%
Other Offenses	1	0	● -100.00%	48	35	● -27.08%
Calls for Service	June 23	June 24	% Chg	2023 YTD	2024 YTD	% Chg
Dispatched Calls	443	416	● -6.09%	2504	2553	● 1.96%
Self Initiated Calls	283	219	● -22.61%	1933	1820	● -5.85%

Community Concerns

Community Concerns

Ordinances

Community Outreach and Events

April - Child Abuse Prevention Month

Upcoming Events

* Person Crime - Assault, Homicide, Robbery, Kidnap, Forcible/Non-Forcible Sex Offense

* Property Crimes - Arson, Bribery, Res Burglary, Bus Burglary, Oth Burglary, Forgery, Vandalism, Embezzle, Fraud, Theft, UUMV, Bad Check

* Societal Crimes - Drug Offense, Prostitution, Weapons, Curfew, DisCon, DUII, Family Offense, Liquor Laws, Peeping Tom, Trespass

* The data is National Incident Based Reporting System (NIBRS) compliant and not Uniform Crime Report (UCR) compliant and cannot be compared to any report using that standard.



Stayton PD Strategic Dashboard

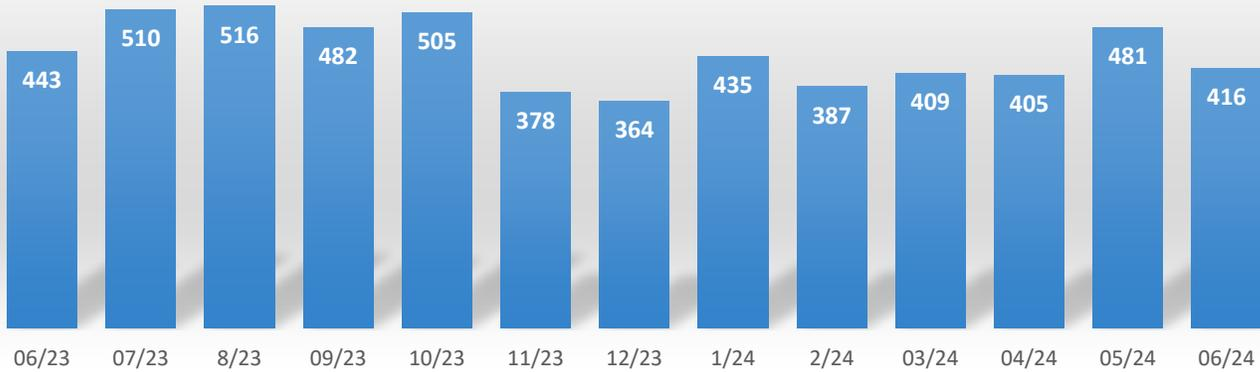
For June 2024

2022 Population Estimate 8400

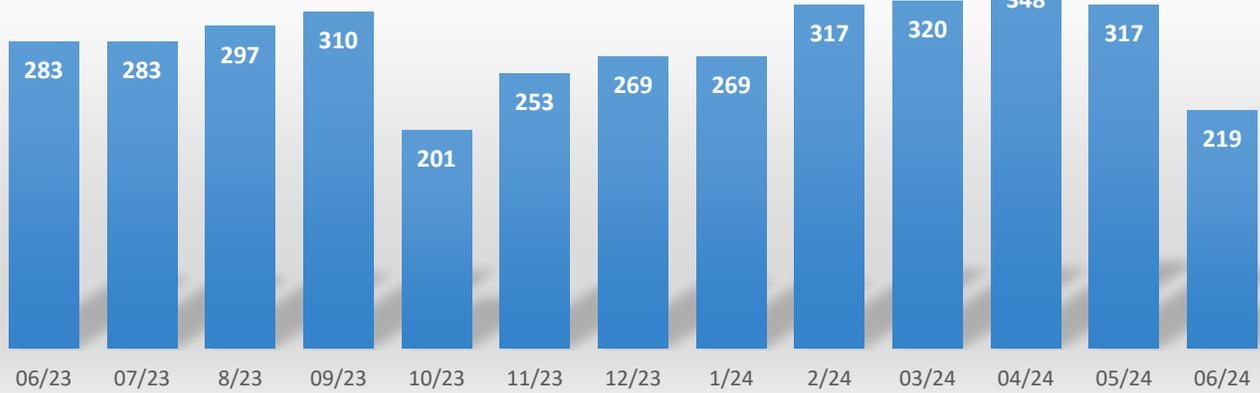
(Adopted Budget FY 2023-24)

Calls For Service - By Month

Dispatched Calls



Self Initiated Calls



Self Initiated = Area Checks, Foot Patrol, Follow Ups, FIR's, Traffic Stops



Stayton PD Strategic Dashboard

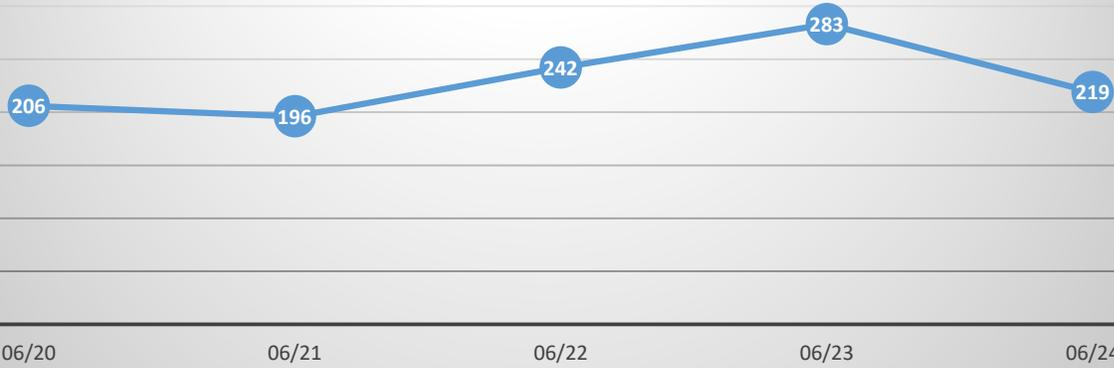
For June 2024

2022 Population Estimate 8400

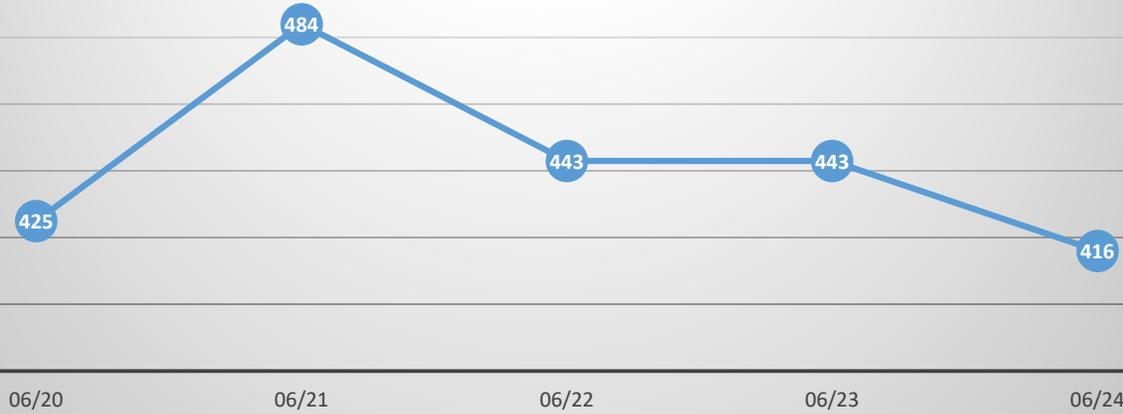
(Adopted Budget FY 2023-24)

Calls For Service - Year to Year Comparison

Self Initiated Calls



Dispatched Calls



MONTHLY TRAFFIC STATS

June 2024

Traffic Stops	86	Traffic Crimes		
		811.507	0	Using Cell Phone x 3
Traffic Cites Issued	33	811.140	1	Reckless Driving
Cited Violations	54	807.570	0	Fail to Carry & Present
		811.700	0	Fail to Perform Duties
Warnings Issued	53	813.010	4	DUII
Warning Violations	83	811.182	1	DWS Misdemeanor
Traffic Crime Arrests	6			

CONSOLIDATED MONTHLY NIBRS REPORT

6/1/2024 - 6/30/2024

	CRIMES				CRIMES CLEARED			PERCENT CLEARED			PERSONS ARRESTED				
					BY ARREST & EXCEPTION										
	6/1/24 to 6/30/24	1/1/24 to 6/30/24	1/1/23 to 6/30/23	% Change Yr to Yr	6/1/24 to 6/30/24	1/1/24 to 6/30/24	1/1/23 to 6/30/23	6/1/24 to 6/30/24	1/1/24 to 6/30/24	1/1/23 to 6/30/23	6/1/24 to 6/30/24			1/1/24 to 6/30/24	1/1/23 to 6/30/23
											Juv	Adult	Total		
Person Crimes															
Aggravated Assaults	4	16	9	43.8%	2	11	8	50.0%	68.8%	88.9%	0	2	2	9	6
Homicide Offenses	0	0	0	NA	0	0	0	NA	NA	NA	0	0	0	0	0
<i>Murder & Nonnegligent Manslaughter</i>	0	0	0	NA	0	0	0	NA	NA	NA	0	0	0	0	0
<i>Negligent Manslaughter</i>	0	0	0	NA	0	0	0	NA	NA	NA	0	0	0	0	0
Human Trafficking	0	0	0	NA	0	0	0	NA	NA	NA	0	0	0	0	0
Kidnapping/Abduction	0	0	2	NA	0	0	1	NA	NA	50.0%	0	0	0	0	1
Other Assaults	2	24	27	-12.5%	2	15	16	100.0%	62.5%	59.3%	0	3	3	15	15
Rape	0	1	1	0.0%	0	0	0	NA	NA	NA	0	0	0	0	0
Sex Offenses	0	3	5	-66.7%	0	0	1	NA	NA	20.0%	0	0	0	0	1
SUB-TOTALS	6	44	44	0.0%	4	26	26	66.7%	59.1%	59.1%	0	5	5	24	23
Property Crimes															
Arson	0	0	1	NA	0	0	1	NA	NA	100.0%	0	0	0	0	1
Bad Checks	0	0	0	NA	0	0	0	NA	NA	NA	0	0	0	0	0
Bribery	0	0	0	NA	0	0	0	NA	NA	NA	0	0	0	0	0
Burglary/Breaking & Entering	3	11	11	0.0%	1	3	1	33.3%	27.3%	9.1%	0	1	1	3	1
Counterfeiting/Forgery	3	4	6	-50.0%	0	0	1	NA	NA	16.7%	0	0	0	0	0
Embezzlement	0	0	0	NA	0	0	0	NA	NA	NA	0	0	0	0	0
Extortion/Blackmail	2	4	0	100.0%	0	0	0	NA	NA	NA	0	0	0	0	0
Fraud Offenses	9	30	25	16.7%	0	1	5	NA	3.3%	20.0%	0	1	1	4	3
Larceny/Theft Offenses	14	98	72	26.5%	3	21	12	21.4%	21.4%	16.7%	1	1	2	21	8
<i>Pocket-picking</i>	0	0	0	NA	0	0	0	NA	NA	NA	0	0	0	0	0
<i>Purse-snatching</i>	0	0	0	NA	0	0	0	NA	NA	NA	0	0	0	0	0
<i>Shoplifting</i>	2	25	8	68.0%	2	14	4	100.0%	56.0%	50.0%	1	0	1	15	3
<i>Theft From Building</i>	2	6	18	-200.0%	1	1	1	50.0%	16.7%	5.6%	0	1	1	1	1
<i>Theft From Coin- Operated Machine or Device</i>	0	0	0	NA	0	0	0	NA	NA	NA	0	0	0	0	0

Theft From Motor Vehicle	3	30	22	26.7%	0	1	1	NA	3.3%	4.5%	0	0	0	0	0
Theft of Motor Vehicle Parts or Accessories	0	1	0	100.0%	0	0	0	NA	NA	NA	0	0	0	0	0
All Other Larceny	7	36	24	33.3%	0	5	6	NA	13.9%	25.0%	0	0	0	5	4
Motor Vehicle Theft	0	6	9	-50.0%	0	1	2	NA	16.7%	22.2%	0	0	0	1	2
Robbery	0	0	4	NA	0	0	4	NA	NA	100.0%	0	0	0	0	4
Stolen Property Offenses	0	2	0	100.0%	0	2	0	NA	100.0%	NA	0	0	0	3	0
TMB	0	0	0	NA	0	0	0	NA	NA	NA	0	0	0	0	0
Vandalism	3	36	38	-5.6%	1	8	11	33.3%	22.2%	28.9%	0	1	1	8	11
SUB-TOTALS	34	191	166	13.1%	5	36	37	14.7%	18.8%	22.3%	1	4	5	40	30

Society Crimes

All Other Offenses	0	35	53	-51.4%	0	8	17	NA	22.9%	32.1%	0	0	0	7	13
Animal Cruelty Offenses	1	1	1	0.0%	1	1	0	100.0%	100.0%	NA	0	1	1	1	0
Curfew/Loitering/Vagrancy	0	1	0	100.0%	0	1	0	NA	100.0%	NA	0	0	0	1	0
Disorderly Conduct	5	14	18	-28.6%	5	12	9	100.0%	85.7%	50.0%	0	4	4	12	8
Driving Under the Influence	4	21	25	-19.0%	4	21	25	100.0%	100.0%	100.0%	0	4	4	21	25
Drug/Narcotic Offenses	0	2	5	-150.0%	0	2	5	NA	100.0%	100.0%	0	0	0	1	5
Drunkenness	0	0	0	NA	0	0	0	NA	NA	NA	0	0	0	0	0
Family Offenses, Nonviolent	0	0	3	NA	0	0	0	NA	NA	NA	0	0	0	1	0
Gambling Offenses	0	0	0	NA	0	0	0	NA	NA	NA	0	0	0	0	0
Intimidation	0	0	0	NA	0	0	0	NA	NA	NA	0	0	0	0	0
Liquor Law Violations	0	2	2	0.0%	0	2	1	NA	100.0%	50.0%	0	0	0	2	1
Peeping Tom	0	0	0	NA	0	0	0	NA	NA	NA	0	0	0	0	0
Pornography/Obscene Material	1	2	2	0.0%	0	0	0	NA	NA	NA	0	0	0	0	0
Prostitution Offenses	0	3	1	66.7%	0	0	0	NA	NA	NA	0	0	0	0	0
Stalking	0	0	0	NA	0	0	0	NA	NA	NA	0	0	0	0	0
Trespass of Real Property	3	12	11	8.3%	3	12	9	100.0%	100.0%	81.8%	0	4	4	15	10
Weapon Law Violations	0	3	4	-33.3%	0	3	3	NA	100.0%	75.0%	0	0	0	3	3
SUB-TOTALS	14	96	125	-30.2%	13	62	69	92.9%	64.6%	55.2%	0	13	13	64	65

Non-Reportable

000	0	0	0	NA	0	0	0	NA	NA	NA	0	0	0	0	0
DUI-Alcohol	0	0	0	NA	0	0	0	NA	NA	NA	0	0	0	0	0
DUI-Alcohol and Drugs	0	0	0	NA	0	0	0	NA	NA	NA	0	0	0	0	0
DUI-Drugs	0	0	0	NA	0	0	0	NA	NA	NA	0	0	0	0	0
DUI-Unspecified	0	0	0	NA	0	0	0	NA	NA	NA	0	0	0	0	0
Justifiable Homicide	0	0	0	NA	0	0	0	NA	NA	NA	0	0	0	0	0
Justifiable Homicide	0	0	0	NA	0	0	0	NA	NA	NA	0	0	0	0	0
Non-Reportable	0	0	0	NA	0	0	0	NA	NA	NA	0	0	0	0	0

SUB-TOTALS	0	0	0	NA	0	0	0	NA	NA	NA	0	0	0	0	0
GRAND TOTALS	54	331	335	-1.2%	22	124	132	40.7%	59.1%	39.4%	1	22	23	128	118